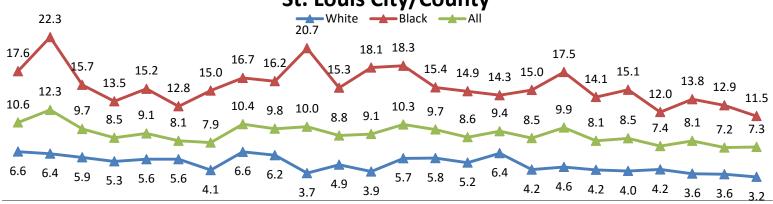
Collective Impact: Health of Babies Anchors Health of Communities

Pamela K. Xaverius, PhD, MBA

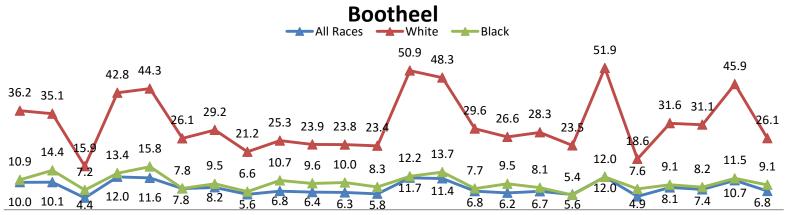


Infant Mortality St. Louis City/County

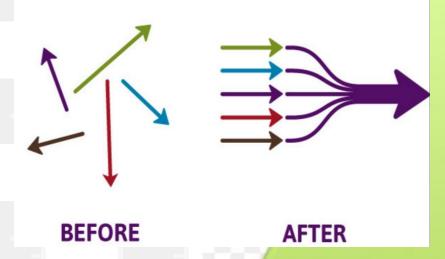


1990 1991 1992 1993 1994 1995 1996 1997 1998 2000 1999 2001 2003 2002 2004 2006 2005 2007 2008 2009 2010 2011 2012 2013

Infant Mortality



1990 1991 1992 1993 1994 1995 1996 1997 1998 1999 2000 2001 2002 2003 2004 2005 2006 2007 2008 2009 2010 2011 2012 2013



Common Agenda

Keeps all parties moving towards the same goal

Common Progress Measures

Measures that gert to the TRUE outcome

Mutually Reinforcing Activities

Each expertise is leveraged as part of the overall

Communications

This allows a culture of collaboration

Backbone Organization

Takes on the role of managing collaboration



Alice in Wonderland

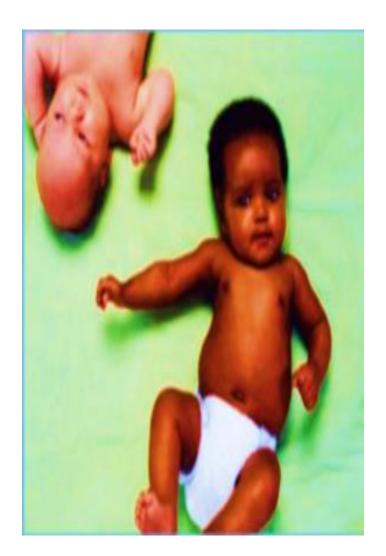
"Would you tell me, please, which way I ought to go from here?"

"That depends a good deal on where you want to get to," said the Cat.

"I don't much care where—" said Alice.

"Then it doesn't matter which way you go," said the Cat.

"—so long as I get SOMEWHERE," Alice added as an explanation. "Oh, you're sure to do that," said the Cat, "if you only walk long enough."



St. Louis City and County (2010-2014), 81,733 live births and fetal deaths (restricted based on PPOR analysis).

When comparing Black, non-Hispanic to White, non-Hispanic:

- White FIMR rate is 4.5
- Black FIMR rate is 12.0
- 2.67: 1.00 Black-White disparity ratio

Table 6. Adjusted odds ratios (AOR), 95% confidence intervals (CI), prevalence and population attributable risk percents (PAR%) for risk and preventive factors associated with very low birth weight. St. Louis City and

risk percents (FAR70) for risk and preventive factors associated with very low birth weight, 5t. Louis city and						
County, 2010-2014 overall (N=81,733). Outcome is VLB	W.					
Risk/Preventive Factors	AOR	95% CI	Prevalence proportion ^a	PAR%		
County: St. Louis City (ref: County)	1.10	0.98-1.23	0.29			
Maternal Race: Black (ref: White)	2.35	2.00-2.76	0.38	33.91		
Maternal Race: Otner (rei: writte)	1.18	0.87-1.59	0.06	-		
Maternal Race: Hispanic (rof: White)	1.13	0.79-1.61	0.04	-		
Maternal Age: < 20 (ref: 20-34)	1.22	1.01-1.48	0.07	1.52		
Maternal Age: > 54 (1eî. 20-34)	1.05	0.88-1.24	0.15	-		
Maternal Education: < US graduate (> HS graduate)	0.86	0.73-1.02	0.12	-		
Married: Yes (ref: No)	0.76	0.65-0.89	0.55	-15.21		
Government program. Tes (ref. 180)	0.92	0.77-1.10	0.51	-		
		0.0-1.00				

Government program. Tes (ref. No)	
Prenatal Care: Inadequate (ref: else)	
Previous live births: Nulliparous (ref: Primiparous)	

1.11 0.95-1.29 0.86-1.14 0.99

0.12 0.41

0.01

2.87

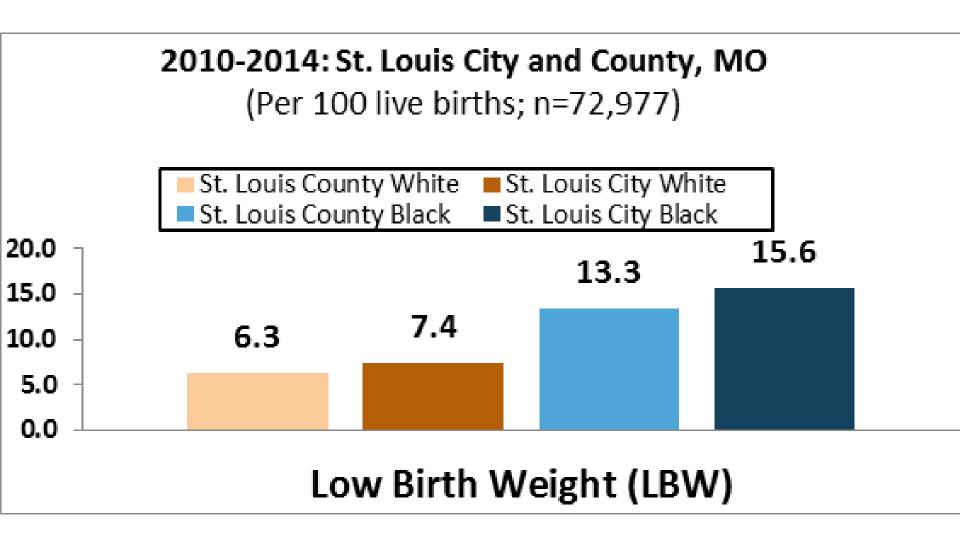
8.36

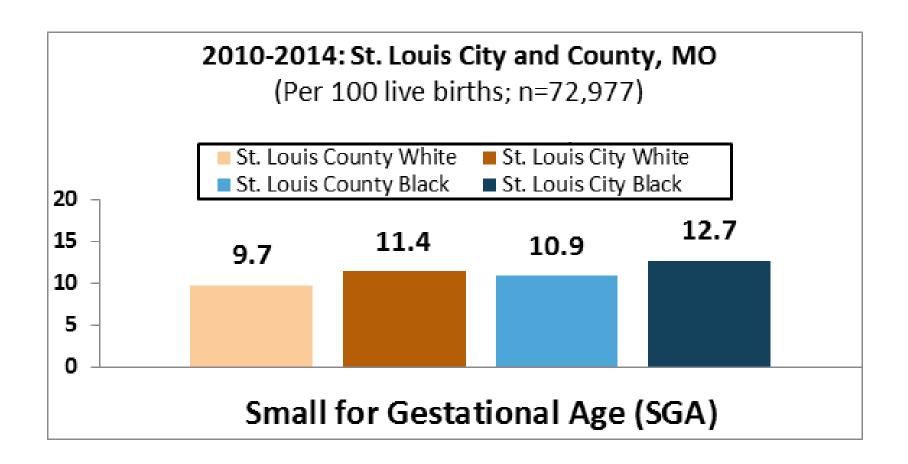
2.32

Previous live pirtns: Multiparous (ref: Primiparous)	1.01	0.87-1.17	0.28
Smoking during pregnancy: Yes (ref: No/	1.44	1.23-1.68	0.11
Insum dependent diabetes: Yes (ref: No)	1.44	0.87-2.39	0.01
Other diapetes: Yes (ref: No)	0.97	0.75-1.26	0.05
Pre-pregnancy hypertension: Yes (ref: No)	2.48	1.91-3.22	0.02
Gestational hypertension: Yes (ref: No)	2.52	2.16-2.93	0.06

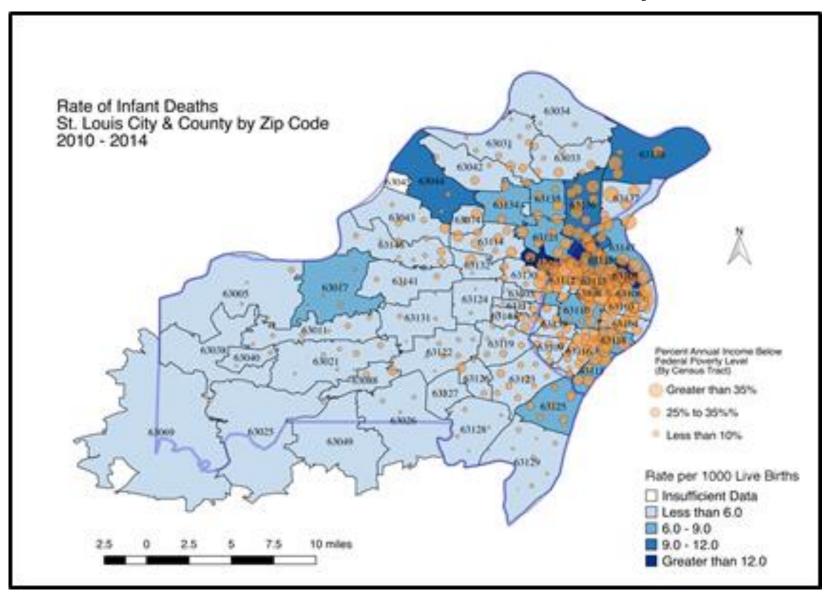
Hypertension eclampsia: Yes (ref: No) 3.37 * Bolded risk factors are significant at n< or ^a Prevalence of group of interest in overall population, denominator = 81,733

2.52-4.51





Infant Mortality + Percent of Households in Poverty






Every baby in the St. Louis region will celebrate a healthy and happy first birthday.




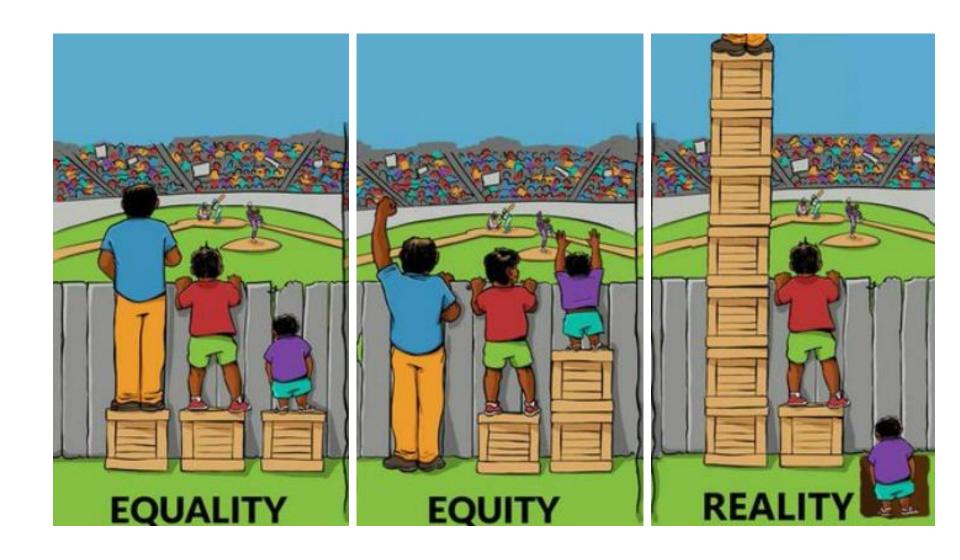


African Proverb



"We need to do what we can, to prevent babies from ending up here"



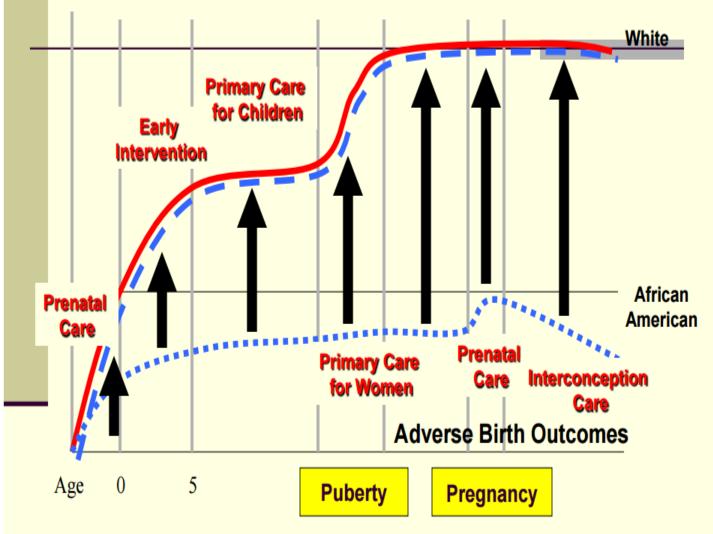




Extensive review of data & conversations with community members, health providers, and business and civic leaders: *five priority areas*:

- 1. Prenatal Care
- 2. Infant Health
- 3. Health Communication & Navigation
- 4. Transportation
- 5. Behavioral Health

Life Course Perspective



Source: Michael Lu, 2003

MFFH: Infant Mortality Reduction Initiative

"Established the Infant Mortality Reduction Initiative in 2013 to address the disproportionately high rates of infant death in portions of St. Louis and the six counties that make up Missouri's Bootheel. Through the use of a collective impact framework, (they) are partnering with organizations and communities, working together toward a shared goal.